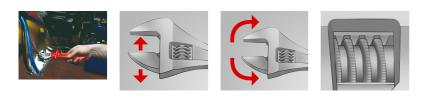


# Insulated adjustable wrench

## 250/1VDP



### Usage





### Profiles



### Product features

- material: premium chrome vanadium steel
- surface finish: chrome plated according to ISO 1456:2009
- made according to standard EN60900

#### Advantages:

- double layered double coloured insulation for additional safety
- controlled with electrical test
- with scale

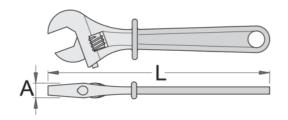
#### Important!

• if second layer is visible, replace your VDE tool with a new one.

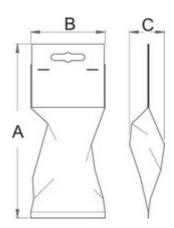
#### Caution!

 Adjust the tool before using! Adjustment while working is life dangerous.

Standards EN60900



	1	L	А	<b></b>	<b></b>
621917	150	165	35	23	182
616849	200	215	35	28	355
616850	250	265	35	32	579
616851	300	310	36	38	871
622065	380	390	35	50	1505



# Retail packaging

				1
621917	260	80	24	188
616849	315	80	29	355
616850	355	100	29	579
616851	405	100	30	871
622065	490	150	33	1540000

# Transport packaging

			ii.	
621917	1			
616849	1			
616850	1			
616851	1			
622065	1			

# Spare parts

Spare parts for adjustable wrench 250/1, 250/1A